
## <u>L2Q Vendor</u> – Receive Request for Quotes (RFQ's) from Contractors on L2Q platform

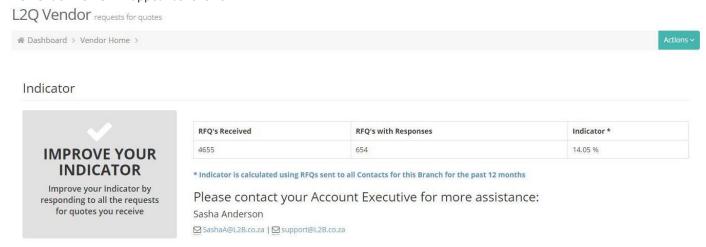
Step1: Log on to www.L2B.co.za

Step 2: Insert Username & Password, Log in.

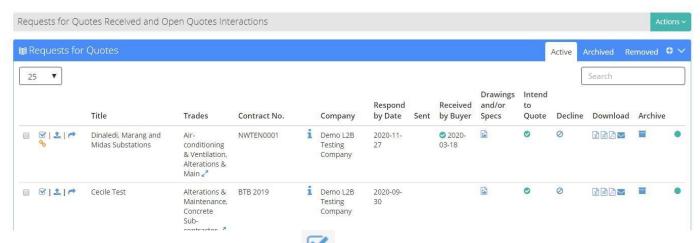


Step 3: You can see how many RFQ's you have on the Dashboard, Click RFQ's Received to View the Vendor Home page:

## The Vendor Home will appear as follows:



**Your Indicator** - maintain a high indicator in order to have the highest visibility on Buyer search results. The Indicator Calculation is displayed as a % of the RFQ's received which you have responded to (priced, declined or intend to price).



Step 4: Choose the RFQ you want to price and click on to Submit Pricing Online.

<u>OR</u> You can *Download the BOQ* under "Download in various formats:  $\square$  excel, csv & pdf and mail directly to Contractor.

Click on oto indicate you *Intend to Price* or Click on to indicate you *Decline to Price*.

The Discover Icons indicate whether a Tender or Project is linked (when available). Click to view the full Project or Tender info (Subscription to Tender or Projects is required).



- Click on the Project/Tender link to send your pricing to the other Contractors listed.
- Open Quotes allows you to send your pricing to Contractors who have not sent you a rfq directly.
- Follow up on all your Rfq's as the Awards for the Contracts may take some time.